









5th **Edition** of Care After Death: Registered Nurse Verification of Expected Adult Death (RNVoEAD) Guidance

Contents

Introduction	2
Ongoing practice in response to sustained COVID-19	3
Scope of the guidelines	4
Inclusion criteria Exclusion criteria Definitions	4
Recognition of death Verification of the fact of death	
Certification of death Expected death	
Sudden or unexpected death	
Responsibilities	
Medical Nursing	
Procedure Guide	
Personal Protective Equipment (PPE) Equipment	
Risk Assessment	8 8

Auditing and Monitoring	11
Appendix 1	12
Deaths requiring coroner investigation	12
Notification of infectious diseases	12
Appendix 2	13
Assessment of Competence for Registered Nurse Verification of Expected Adult D	eath . 13
Assessor guidance	13
Assessment of Competence	13
Competent	13
Competency statement	16
Appendix 3	
Visual Guide to safe PPE	17
Appendix 4	18
Guide to donning and doffing PPE	18
	18

Introduction

The aim of this guidance is to provide a framework for the timely verification of expected adult deaths by experienced (assessed as competent), registered nurses (RN)1. It is anticipated that local areas will develop their policies based on the guidance, but sensitised to the local area, enabling staff to care appropriately for the deceased, supporting and minimising distress for families and carers at any time of the day, night, or week. This guidance has been developed in line with the person and family centred care recommended in national documents.²

Timely verification – within one hour in a hospital setting and within four hours in a community setting³ – is supportive to bereaved families, and is necessary prior to the deceased being moved to either the mortuary or funeral directors, We recognise that this timeframe may not be achievable under current sustained COVID-19 infection circumstances, in these cases it may be appropriate to offer guidance to families regarding the positioning of the deceased person and the maintenance of a cool environment.

Families should be advised that there might be a difference between the time of the last breath and the official time of death4.

This guidance ensures that the death is dealt with:

- in line with the law and coroner requirements⁵ (see Appendix 1)
- in a timely, sensitive, and caring manner
- respecting the dignity, religious and cultural needs of the patient and family members as far as is practicable⁶
- ensuring the health and safety of others, e.g. from infectious illness including COVID-19,
 radioactive implants, and implantable devices⁷

A competency assessment tool (see Appendix 2) accompanies this guidance for RNs to demonstrate their practical skills, knowledge and understanding for verifying an expected adult death. RNs already competent in verification of an expected adult death are not expected to repeat the competency assessment, rather to familiarise themselves with the changes within this guidance and adopt the changes into their practice.

There has been an e-learning module for the Registered Nurse Verification of Expected Adult Death⁸ developed by e-Learning for Health and this may provide a useful resource. Local areas may want to adopt a pragmatic approach to training. If the RN does not feel confident after completing training, they could undertake the verification of death with the remote support and guidance of a more experienced colleague⁹.

This guidance may be used to inform training for other registered healthcare professionals who are regulated by a professional body who, under statutory regulation, are recognised by the Professional Standards Authority¹⁰.

Ongoing practice in response to sustained COVID-19

In direct response to the COVID-19 outbreak and continuing situation, Hospice UK continues to review these guidelines to keep them current¹¹.

- Infection Control precautions: Personal Protective Equipment (PPE) should be worn when carrying out verification of death, including those suspected of, or confirmed to be, COVID-19 positive, and by following UK Infection Prevention and Control (IPC) guides for safe PPE selection (Appendix 3), and for donning and doffing PPE in non-aerosol generated procedures¹² (Appendix 4).
- Medical Certificate of the Cause of Death (MCCD): can be issued where the medical
 practitioner has seen the deceased up to 28 days prior to death and includes via video link
 or in person after death.

- Referral to a Coroner: a person suspected of, or confirmed with, COVID-19 at the time of death is not a reason on its own to refer the death to the coroner (see Appendix 1).
- Notifiable Diseases: Diagnosis of suspected (or confirmed) COVID-19 is a notifiable infectious disease and must be reported by the medical registered practitioner to the Health Protection team at the time of the suspected diagnosis¹³. For other notifiable diseases refer to Managing Infection Risks HSE

Scope of the guidelines

Inclusion criteria

The guidance applies to RNs, deemed competent, working within their care setting to verify the death of all adults (over the age of 18), and where the following conditions apply:

- Death is expected and not accompanied by any suspicious circumstances. This includes when the person has died expectedly from or with COVID-19.
- An individualised conversation between the patient and a healthcare professional agreeing to the DNACPR decision has previously been undertaken and recorded in the patient's clinical notes.
- Where the person is found deceased without a DNACPR conversation documented and there
 are signs of irreversible death (e.g. rigor mortis), verification of death by the RN can be carried
 out.
- Death occurs in a private residence, hospice, residential home, nursing home, or hospital.
- It includes where the patient dies under the Mental Health Act including Deprivation of Liberty Safeguards (DoLS).

Exclusion criteria

Any expected adult death believed to have occurred in suspicious circumstances.

Definitions

Recognition of death

It is recognised that relatives, nursing home staff and others can recognise that death has occurred.

Verification of the fact of death

Verification of the fact of death documents the death formally in line with national guidance.¹⁴ The time of verification is recognised as the official time of death. Associated responsibilities

include identification of the deceased, and notification of any infectious diseases and/or implantable devices¹⁵.

We recognise that doctors call this process 'confirmation of death', and is the term used in Scotland, and that paramedics call this process 'recognition of life extinct'. Nurses will continue to use the term 'verification of death' and we will all mutually review terminology at a future point.

Certification of death

Certification of death is the process of completing the 'Medical Certificate of the Cause of Death' (MCCD) by a medical practitioner in accordance with The Births and Deaths Registration Act 1953, underpinning the legal requirements for recording a person's death. The Coronavirus Act 2020 The Coronavirus Act 2020 The Coronavirus Act 2020 expires Act 2020 expires The Coronavirus Act 2020 expires Act 2022 allows for the issue of a MCCD where the medical practitioner has seen the deceased within 28 days prior to death (rather than 14 days), and includes seeing the patient via a video link, OR after death. If the medical practitioner has not seen the person prior to death, then they will need to view the deceased directly and not via video link.

Expected death

An expected death is the result of an acute or gradual deterioration in a patient's health status, usually due to advanced progressive incurable disease. The death is anticipated, expected, and predicted. It is anticipated in these circumstances that advance care planning and the consideration of DNACPR will have taken place. The death can be verified even if the doctor has not seen the patient in the previous 28 days. Confirmed or suspected COVID-19 does not by itself make the death sudden or unexpected; but could if the death was considered unexpected.

Sudden or unexpected death

An unexpected death is not anticipated or related to a period of illness that has been identified as terminal. Where the death is completely unexpected, and the healthcare professional is present then there is an expectation that resuscitation will commence ¹⁹.

There is further clear guidance from the Resuscitation Council UK for circumstances where a patient is discovered dead and there are signs of irreversible death.²⁰ In such circumstances, the RN may make an informed clinical judgement not to commence CPR, for example clear signs of rigor mortis. The RN must be able to articulate and document clearly their actions and reasoning.

There is new guidance from the Resuscitation Council UK in relation to CPR on suspected or confirmed COVID-19 patients, including the use of PPE and managing airways: 'PPE, including face mask and eye protection should be worn when carrying out resuscitation, and mouth-to-mouth or pocket mask airways management should not be undertaken. An oxygen mask, cloth or towel (depending on what is available) should be placed over the person's face to help reduce possible air contamination'.²¹

Do not attempt cardio-pulmonary resuscitation (DNACPR)

Cardiopulmonary Resuscitation (CPR) is a medical treatment that endeavours to restart cardiorespiratory function. The advance decision not to attempt CPR and allow a natural death is underpinned by comprehensive national guidance ²². A DNACPR can be completed by an appropriately trained and competent practitioner, including RNs, and should take place with the individual's consent. Where the person is unable to participate in the decision, for example through lack of capacity or unconsciousness, the healthcare team may make the decision in the person's best interest, involving those important to the patient.

Responsibilities

Medical

- The doctor will be available, if necessary, to speak to the family after death of the patient.
 This should be arranged at the soonest mutually convenient time and could be a telephone or virtual discussion.
- The responsible doctor or a delegated doctor will endeavour to be available to explain the
 cause of death they have written on the medical certificate of cause of death (MCCD). In the
 current circumstances, this may not always be possible, and explanation may be given by
 another registered health professional.
- Notification of infectious diseases, statements relevant to cremation and MCCDs are the responsibility of the medical practitioner.

Nursing

- All RNs must have read and understood this guidance, received appropriate training and be deemed competent.
- The RN should know the medical legal responsibilities, i.e. notification of infectious diseases, statements relevant to cremation, MCCDs and the electronic transfer of these to the registrar and the need for families to register the death in person.

- The RN carrying out this procedure must inform the doctor of the patient's death (both in and out of hours), using agreed local systems and document the date and time verification was carried out in the clinical record.
- The RN must instigate the process for deactivation of the Implantable Cardiac Defibrillator (ICD)²³, where applicable.
- The RN carrying out the verification of death must notify the funeral director or mortuary of any confirmed or suspected infections, radioactive implants, implantable devices and whether an ICD is still active.
- It is the right of the verifying nurse to refuse to verify a death and to request the attendance of the responsible doctor, or police if there is any unusual situation.

Procedure Guide

Personal Protective Equipment (PPE)

To maintain the safety of the RN carrying out the verification of death, these guidelines should be used in conjunction with local policy and applied to all verifications of expected adult death irrespective of any COVID-19 status (i.e. not suspected, suspected, confirmed), by donning surgical mask, eye protection, gloves and apron as a minimum when carrying out the verification of death procedure.²⁴

Equipment (cleaned in accordance with local procedure):

- *Pen torch
- *Stethoscope
- *Watch with second hand
- **Surgical face mask
- Eye protection
- Disposable plastic apron
- 2 pairs of clean disposable gloves
- Single use, small clean disposable sheet
- Disposable plastic waste bags
- Alcohol hand gel

*For visits to patient's own home, this equipment should be suitably cleaned prior to entering the home and prior to leaving.

** Where Covid-19 is suspected of confirmed, an additional face mask is required to place over the deceased's mouth when moving them.

The RN may need a 'clean buddy' in order to help with infection control procedures.

Risk Assessment

The RN verifying the expected adult death should undertake a risk assessment with regards to all PPE selection (see Appendix 3 for COVID-19 safe PPE selection):

- Eye protection/Face visor: where there is a risk of contamination to the eyes from splashing secretions including body fluids, a surgical mask with visor or surgical mask and goggles should be worn, along with a single-use gown.²⁵ Where there is risk of contamination from respiratory droplets, when moving the patient, a barrier such as a cloth or face mask is required to place over the deceased's mouth when moving them²⁶.
- <u>Disposable apron/gown</u>: plastic aprons must be worn for all iterations to protect staff uniform from contamination. Fluid-resistant gowns should be worn where there is a high risk of extensive splashing of secretions or body fluids, and where a plastic apron is not sufficient.
- Equipment: ensure stethoscope and pen torch are thoroughly cleaned with disinfectant wipes
- <u>Clinical Notes:</u> these should be accessible to the RN in clinical settings, or care homes ahead of the process of verifying death. This may not be the case in the patient's own home.
- Home Visits:
- If verification is to take place in a patient's home, take soap, disposable towels, and alcohol hand gel to ensure suitable hand hygiene.
- ➤ It is helpful if a distance of at least 2 metres (6 feet) can be maintained between you and any family members present, particularly if they are unwell.
- ➤ Following the COVID-19 supplement to the infection prevention and control resource for adult social care (27) Where infection is suspected or confirmed, ensure small plastic waste bags are taken into the patient's home. Any waste should be disposed of in the bag, and tied when three-quarters full placed in the general waste. Waste bags no longer need to be left for 72 hours ²⁷.²⁸

Procedure

ACTION	RATIONALE
Adopt standard infection control precautions:	To ensure protection of the RN from cross-contamination.

ACTION	RATIONALE
Perform hand hygiene prior to donning selected PPE (see Appendix 4).	
Check identification of the patient against available documentation, for example, clinical records, NHS number.	To correctly identify deceased.
Check for documented individualised agreement to DNACPR or equivalent in the clinical notes.	To ensure a decision has been made.
Where a DNACPR is not available or in place, ensure clear clinical judgement that the death is irreversible.	To articulate and document decision not to commence CPR.
Identify any suspected or confirmed infectious diseases*, radioactive implants, implantable medical devices.	To enable correct information to be passed on to ensure others involved in the care of the deceased are protected.
NB: COVID-19 may not have been documented in the notes.	
*See the 'Notification of Infectious Diseases' section in Appendix 1.	
Where applicable, ask a relative to ensure that a window is opened in the patient's home for ventilation	To allow circulation of fresh air and reduce viral load.
Where applicable, instigate the process for deactivation of Implantable Cardiac Defibrillator (ICD), if not already deactivated.	To ensure the timely deactivation of ICD.
Open a clean disposable sheet onto a cleaned surface, place suitably cleaned stethoscope and pen torch onto the clean disposable sheet.	In readiness for the verification.
(For home visits, this may be a dressing pack containing the required gloves, apron, waste bag and sheet).	
Lie the patient flat.	To ensure the patient is flat ahead of rigor mortis.
Where COVID-19 is suspected or confirmed, place a barrier, such as a cloth or face mask, over the mouth of the patient when moving them.	To prevent the potential release of respiratory tract droplets on movement.
Leave all tubes, lines, drains, medication patches and pumps, etc. in situ (switching off flows of medicine and fluid administration if in situ), and	To ensure all treatments are stopped prior to the verification of death examination.
spigot off as applicable and explain to those present why these are left at this time.	These may be removed after the verification of death examination and only if the death is not being referred to the coroner ²⁹

ACTION RATIONAL F **VERIFICATION OF DEATH EXAMINATION** The individual should be observed by the person responsible for verifying death for a minimum of five (5) minutes to establish that irreversible cardio-respiratory arrest has occurred. NOTE a change in the order of examination to minimise contamination of equipment **Heart Sounds** Using the stethoscope, listen for heart sounds To ensure there are no signs of cardiac through the clothing/nightclothes. output. Place stethoscope on clean sheet. Ready for cleaning. **Neurological Response** Using the pen torch, test both eyes for the absence To ensure there is no sign of cerebral of pupillary response to light. activity. Place pen torch on clean sheet. Ready for cleaning. **Respiratory Effort** Observe for any signs of respiratory effort over the To ensure there are no signs of five minutes. respiratory effort.

NB Do <u>not</u> place your ear near to the person's nose or mouth to listen for breathing.	To avoid any risk of contamination.
Central Pulse	
Palpate for a central pulse and if necessary, through the clothing/night clothes.	To ensure there are no signs of cardiac output.
Motor Response	
After five minutes of continued cardio-respiratory arrest, test for the absence of motor response with the trapezius squeeze.	To ensure there are no signs of no cerebral activity.

Any spontaneous return of cardiac or respiratory activity during this period of observation should prompt a further five minutes of observations.

Take off first pair of gloves and dispose of in the small waste bag whilst leaving on the remaining PPE.	To discard contaminated gloves safely prior to cleaning the equipment
Perform hand hygiene and don clean pair of disposable gloves.	To ensure hands are clean prior to donning clean gloves to decontaminate equipment.
Clean the stethoscope and pen torch with disinfectant wipes and place in a clean bag.	Follow local infection control procedure for decontamination of equipment.

Carry out the trapezius squeeze through the

clothing/night clothes.

To minimise movement of the person

and reduce contamination.

ACTION	RATIONALE
In hospital, ensure the patient is identified correctly with two name bands in situ completed with: name, date of birth, address, or NHS number.	To ensure the patient is identifiable.
Remove gloves and dispose of into the waste bag.	To safely dispose of contaminated gloves.
Remove PPE in the correct order (see Appendix 4) including hand hygiene and place in waste bag.	To eliminate cross-contamination from the equipment to anyone else.
Dispose of waste in line with local policy for waste management of clinical waste.	To ensure correct management of infective clinical waste in patient's own homes.
Perform hand hygiene following removal and disposal of PPE.	Follow local infection prevention and control standards in correct management of contaminated PPE.
The RN verifying the death needs to complete the local verification of death form. Time of death is recorded as when verification of death is completed (i.e. not when the death is first reported).	For legible documentation and legal requirements.
The RN must notify the doctor of the death (including date / time) by secure email or their locally agreed procedure.	To ensure consistent communication.
The RN verifying the death must acknowledge the emotional impact of the death and ensure the bereaved family and friends are offered information about "the next steps".	To ensure the family are supported during this difficult time.
The RN verifying death should understand the potential / actual emotional impact of bereavement on surrounding patients and residents in a communal setting and prompt colleagues and paid carers to provide appropriate support.	To ensure surrounding patients and residents are supported during this difficult time.
The RN verifying death should understand the potential / actual emotional impact of bereavement for colleagues and paid carers and guide them towards appropriate support.	To ensure colleagues and paid carers are supported during this difficult time.

Auditing and Monitoring

RNs will be expected to update their competency by reflection on practice annually and keep this in their portfolio.

Evidence of audit – both organisational in terms of the processes of care after death including RNVoEAD, and the experience of bereaved relatives in line with national guidance.³⁰

Deaths requiring coroner investigation

Deaths requiring referral to the coroner's office for investigation are when: 31

- the cause of death is unknown
- there is no attending practitioner(s) or the attending practitioner(s) are unavailable within a prescribed period
- the death may have been caused by violence, trauma, or physical injury, whether intentional or otherwise
- the death may have been caused by poisoning
- the death may be the result of intentional self-harm
- the death may be the result of neglect or failure of care
- the death may be related to a medical procedure or treatment
- the death may be due to an injury or disease received in the course of employment or industrial poisoning
- the death occurred while the deceased was in custody or state detention, whatever the death.

A person who dies from a notifiable infectious disease, e.g. COVID-19, is not a reason on its own to refer the death to the coroner. 32

Notification of infectious diseases

Notifiable diseases are nationally reported in order to detect possible outbreaks of disease and epidemics as rapidly as possible, and it is important to note: 33

- Diagnosis of suspected (and/or confirmed) COVID-19 is a notifiable infectious disease.
- Registered medical practitioners have a statutory duty to inform their local health protection team of a diagnosis of a suspected notifiable infections disease, and without waiting for laboratory confirmation, at time of diagnosis.
- All laboratories where diagnostic testing is carried out must notify the UK Health Security Agency, previously Public Health England, of any confirmation of a notifiable infectious disease.
- Registered medical practitioners are required to report COVID-19 positive deaths to NHS England.

Assessment of Competence for Registered Nurse Verification of Expected Adult Death

Name of registered nurse:

Name and signature of trainer:

Date of training:

Assessor quidance

- The competencies are a mixture of practical skills, knowledge and understanding.
- All criteria must be achieved during training to achieve competency.
- Registered nurses (RNs) will self-assess at the completion of the training that they feel competent to perform this skill independently. Competence can be achieved at the first assessment, which can occur as part of the training.
- It is recommended that RNs reflect on this skill within their clinical practice at least annually during the appraisal process.

	Assessment of Competence	Competent
	Criteria	YES / NO
Standa	rd 1: The registered nurse is aware of their role and associated ce	
	Guidance for staff responsible for care after death.	
	Guidance re RN verification of expected adult death.	
Standa	rd 2: The registered nurse is aware of the following definitions	
	Who can recognise a death?	
	Who can verify a death?	
	Who can certify a death?	
	What is an expected death?	
	What is a sudden or unexpected death?	
	Individualised agreement to DNACPR documented in the clinical notes.	
	What is the definition of the official time of death?	

Assessment of Competence	Competent
Criteria	YES / NO
Deaths requiring coroner involvement, noting COVID-19.	
Notification of infectious diseases, noting COVID-19.	
rd 3: The registered nurse is aware of the medical and nursing sibilities	
The medical responsibilities.	
The nursing responsibilities.	
rd 4: The registered nurse understands the procedure for tion of a patient's death	
Risk assessment of PPE and equipment requirement prior to attending the bedside, or home.	
Demonstrates universal infection control precautions, appropriate donning of PPE, equipment decontamination, and correct hand hygiene procedure, and in the correct sequence.	
Note precautions relating to COVID-19.	
The patient is identifiable from available documents.	
There is a completed DNACPR form, or equivalent. Where there is not a DNACPR form, demonstrate clear clinical rationale that the death is irreversible.	
Infections, implantable devices, and radioactive implants are identified, for example, from the medical notes.	
Where applicable, a window is opened for ventilation.	
To instigate the process for deactivation of Implantable Cardiac Defibrillator, if not already deactivated.	
Stethoscope and pen torch are placed on the clean disposable sheet ready for use.	
rd 5: The registered nurse is able to follow the procedure and ut a patient examination to verify death	
Position the patient for examination and verification of the fact of death.	

Assessment of Competence	Competent
Criteria	YES / NO
Knows what to do with tubes, lines, drains, patches and pu	umps.
Knows that if the patient has COVID-19 or is suspected of 19 that a face mask is placed over the patient's mouth pric movement / positioning.	
Understands that the patient must be observed for a minin five minutes to establish that irreversible cardio-respiratory has occurred.	
Ensures absence of heart sounds on auscultation.	
Ensures both eyes are tested for the absence of pupillary to light.	response
Ensures absence of respiratory effort by observation over minutes.	the five
Ensures absence of a central pulse on palpation.	
Ensures that after five minutes of continued cardio-respira arrest the absence of motor response to trapezius squeez tested.	-
Ensures that any spontaneous return of cardiac or respirat activity during this period of observation would prompt a furninutes observations.	
Ensure stethoscope and pen torch are placed on the shee for cleaning.	et ready
Demonstrates universal infection control precautions by condifing first set of gloves, performing hand hygiene, and do second set of gloves to clean stethoscope and pen torch.	
Knows how to correctly label the deceased for identification	on.
Demonstrates universal infection control precautions by condifing PPE with correct hand hygiene procedure and known to dispose of the waste.	-
Standard 6: The registered nurse completes appropriate documentation in a timely way	
How to complete the local verification of death form.	

Assessment of Competence	Competent
Criteria	YES / NO
How to record the time of death.	
How to notify the doctor.	
rd 7: The nurse knows how to support and provide appropriate ation to the bereaved family and friends	
Understands the potential/actual emotional impact of a bereavement on the family and friends, noting the impact of COVID-19 at this time.	
Can demonstrate how they would support the bereaved at the time of death.	
Understand the potential / actual emotional impact on surrounding patients and residents in communal setting, and in relation to a COVID-19 related death.	
Can demonstrate how they would support surrounding patients / residents without breaching confidentiality.	
Understands the potential/ actual emotional impact of a bereavement for colleagues and paid carers.	
Can demonstrate how they would support colleagues and paid carers, including in a COVID-19 related death.	
Knows the support information available for bereaved family and friends.	
Knows how to signpost relatives to where to collect paperwork and the next steps.	

Competency statement		
I	(Name) feel competent to perfor	m RNVoEAD unsupervised
Signed	Designation	Date

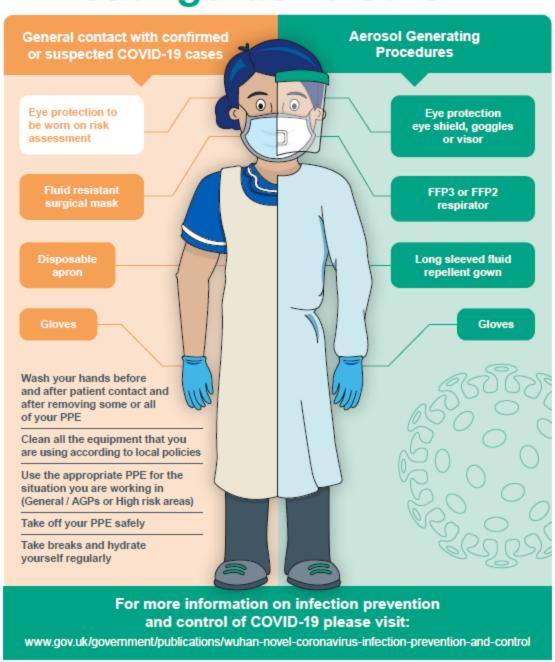
Visual Guide to safe PPE





COVID-19 Safe ways of working

A visual guide to safe PPE







This guidance is issued jointly by the Department of Health and Social Care (DHSC), Public Health Wales (PHW), Public Health Agency (PHA) Northern Ireland, Health Protection Scotland (HPS), Public Health Scotland, Public Health England, and NHS England as official guidance.

Guide to donning and doffing standard Personal Protective Equipment (PPE)

for health and social care settings

Donning or putting on PPE

Before putting on the PPE, perform hand hygiene. Use alcohol handrub or gel or soap and water. Make sure you are hydrated and are not wearing any jewellery, bracelets, watches or stoned rings.

Put on your plastic apron, making sure it is tied securely at the back




Put on your surgical face mask, if tied, make sure securely tied at crown and nape of neck. Once it covers the nose, make sure it is extended to cover your mouth and chin.

Put on your eye protection if there is a risk of splashing



Put on non-sterile nitrile gloves.



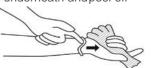
You are now ready to enter the patient area.



Doffing or taking off PPE

Surgical masks are single session use, gloves and apron should be changed between patients.

Remove gloves, grasp the outside of the cuff of the glove and peel off, holding the glove in the gloved hand, insert the finger underneath and peel off second glove.



Perform hand hygiene using alcohol hand gel or rub, or soap and water.



Snap or unfasten apron ties the neck and allow to fall forward.



Snap waste ties and fold apron in on itself, not handling the outside as it is contaminated, and put into clinical waste.



Perform hand hygiene using alcohol hand gel or rub, or soap and water.



Remove surgical mask.

Now wash your hands with soap and water.



Please refer to the PHE standard PPE video in the COVID-19 guidance collection:

www.gov.uk/government/publications/covid-19-personal-protective-equipment-use-for-non-aerosol-generating-procedures If you require the PPE for aerosol generating procedures (AGPs) please visit:

www.gov.uk/government/publications/covid-19-personal-protective-equipment-use-for-aerosol-generating-procedures

18 5th Edition: Care After Death: Registered Nurse Verification of Expected Adult Death Guidance. Final June 2022

References

¹ Royal College of Nursing (2020). Confirmation or verification of death by registered nurses. Available at: https://www.rcn.org.uk/get-help/rcn-advice/confirmation-of-death (Accessed on 28.10.21).

² National Council for Palliative Care (2015). Every moment counts: a narrative for person centred coordinated care for people near the end of life. Available at: http://www.nationalvoices.org.uk/sites/default/files/public/publications/every_moment_counts.pdf (Accessed on 28.10.21).

- ³ Hospice UK (2020), Care after death; guidance for staff responsible for care after death (third edition), Available at: https://www.hospiceuk.org/what-we-offer/publications?cat=72e54312-4ccd-608d-ad24-ff0000fd3330 (Accessed on 28.10.21).
- ⁴ Academy of Medical Royal Colleges (2008). A code of practice for the diagnosis and confirmation of death. Available at: http://www.aomrc.org.uk/publications/reports-quidance/ukdec-reports-and-quidance/code-practicediagnosis-confirmation-death/ (Accessed on 28.10.21).
- ⁵ Ministry of Justice (2020) Revised guidance for registered medical practitioners on the notification of deaths regulations March 2020. Available at: https://assets.publishing.service.gov.uk/government/uploads/system/uploads/attachment_data/file/878083/revised -guidance-for-registered-medical-practitioners-on-the-notification-of-deaths-regulations.pdf (Accessed on 28.10.21).
- ⁶ Public Health England (2020) Guidance for care of the deceased with suspected or confirmed coronavirus (COVID-19) Updated 11 October 2021 Available at: https://www.gov.uk/government/publications/covid-19guidance-for-care-of-the-deceased/guidance-for-care-of-the-deceased-with-suspected-or-confirmed-coronaviruscovid-19 (Accessed on 28.10.21).
- ⁷ Public Health England (2020) Guidance for care of the deceased with suspected or confirmed coronavirus (COVID-19) Updated 11 October 2021 Available at: https://www.gov.uk/government/publications/covid-19quidance-for-care-of-the-deceased/quidance-for-care-of-the-deceased-with-suspected-or-confirmed-coronaviruscovid-19 (Accessed on 28.10.21).
- ⁸ Laverty, D. and Wilson, J. (2020) eELCA: Registered Nurse Verification of Expected Adult Death, e-Learning Module Available at: https://portal.e-lfh.org.uk/Component/Details/673350 (Accessed 28.10.21).
- ⁹ Department of Health and Social Care (2020) Coronavirus (COVID-19): verifying death in times of emergency. Published 5 May 2020. Available at: https://www.gov.uk/government/publications/coronavirus-covid-19verification-of-death-in-times-of-emergency/coronavirus-covid-19-verifying-death-in-times-of-emergency#keyresources (Accessed on: 28.10.21).
- ¹⁰ Professional Standards Authority (2021) Professional standards Authority for Health and Social Care, what we do. Available at: Find A Healthcare Regulator | Professional Standards Authority (Accessed 11.11.21).
- ¹¹Gov.UK (2021) COVID-19: Guidance for maintaining services within the health and care setting infection prevention and control recommendations. Updated 29 September 2021. Available at: COVID-19: guidance for maintaining services within health and care settings – infection prevention and control recommendations -GOV.UK (www.gov.uk) (Accessed on 11.11.21).
- ¹² Public Health England (2020) COVID-19: personal protective equipment use for non-aerosol generating procedures. Updated 21 August 2020. Available at: https://www.gov.uk/government/publications/covid-19personal-protective-equipment-use-for-non-aerosol-generating-procedures (Accessed On 28.10.21).
- ¹³ Gov.uk (2021) Notifiable diseases and causative organisms: how to report. Updated 9 June 2021. Available at: Notifiable diseases and causative organisms: how to report - GOV.UK (www.gov.uk) (Accessed 11.11.21).
- ¹⁴ Hospice UK (2020). Care after death: guidance for staff responsible for care after death (third edition). Available at: https://www.hospiceuk.org/what-we-offer/publications?cat=72e54312-4ccd-608d-ad24-ff0000fd3330 (Accessed on 28.10.21).
- ¹⁵ British Heart Foundation (2013) ICD deactivation at the end of life; principles and practice. Available at: https://www.bhf.org.uk/publications/living-with-a-heart-condition/icd-deactivation-at-the-end-life (Accessed on 28.10.21).

- ¹⁶ Office for National Statistics (2018). Guidance for doctors completing Medical Certificates of Cause of Death in England and Wales. Updated 1 April 2020. Available at:
- https://assets.publishing.service.gov.uk/government/uploads/system/uploads/attachment_data/file/757010/guidance-for-doctors-completing-medical-certificates-of-cause-of-death.pdf (Accessed on 28.10.21).
- ¹⁷ Coronavirus Act (2020) Chapter 7 Available at: http://www.legislation.gov.uk/ukpga/2020/7/pdfs/ukpga 20200007 en.pdf (Accessed on 28.10.21).
- ¹⁸ NHS England and NHS Improvement (2022) Death certification processes: information for medical practitioners after the Coronavirus Act 2020 expires. [Online] Available at:
- https://www.england.nhs.uk/coronavirus/documents/death-certification-processes-information-for-medical-practitioners-after-the-coronavirus-act-2020-expires/
- ¹⁹ Resuscitation Council UK (2021). Resuscitation Guidelines. Available at: <u>2021 Resuscitation Guidelines Resuscitation Council UK</u> (Accessed on 11.11.21).
- ²⁰ Resuscitation Council UK (2017). Fitness to practice statement. Available at: https://www.resus.org.uk/about-us/news-and-events/resuscitation-council-uks-staement-fitness-practise (Accessed on 28.10.21).
- ²¹ Resuscitation Council UK (2021). Resuscitation Council UK Statements on COVID-19 (Coronavirus), CPR and Resuscitation Available at: https://www.resus.org.uk/media/statements/resuscitation-council-uk-statements-on-covid-19-coronavirus-cpr-and-resuscitation/ (Accessed on 28.10.21).
- ²² Resuscitation Council UK (2021). Resuscitation Guidelines. Available at: <u>2021 Resuscitation Guidelines |</u> Resuscitation Council UK (Accessed on 11.11.21).
- ²³ British Heart Foundation (2013) ICD deactivation at the end of life: principles and practice. Available at: https://www.bhf.org.uk/publications/living-with-a-heart-condition/icd-deactivation-at-the-end-life (Accessed on 28.10.21).
- ²⁴ Hospice UK (2020). Care after death: guidance for staff responsible for care after death (third edition). Available at: https://www.hospiceuk.org/what-we-offer/publications?cat=72e54312-4ccd-608d-ad24-ff0000fd3330 (Accessed on 28.10.21).
- ²⁵ Gov.UK (2021) COVID-19: Guidance for maintaining services within the health and care setting infection prevention and control recommendations. Updated 29 September 2021. Available at: <u>COVID-19: guidance for maintaining services within health and care settings infection prevention and control recommendations GOV.UK (www.gov.uk)</u> (Accessed on 11.11.21).
- ²⁶ Public Health England (2020) Guidance for care of the deceased with suspected or confirmed coronavirus (COVID-19) Updated 11 October 2021 Available at: https://www.gov.uk/government/publications/covid-19-guidance-for-care-of-the-deceased-with-suspected-or-confirmed-coronavirus-covid-19 (Accessed on 28.10.21).
- ²⁷ Gov.uk (2021) Personal protective equipment (PPE): resource for care workers delivering domiciliary care during sustained COVID-19 transmission in England. Updated 26 August 2021 Available at: <u>Personal protective</u> equipment (PPE): resource for care workers delivering domiciliary care during sustained COVID-19 transmission in England GOV.UK (www.gov.uk) (Accessed 11.11.21).
- ²⁸ Gov UK (2022) COVID-19 supplement to the infection prevention and control resource for adult social care applicable from 4 April 2022. available at <a href="https://www.gov.uk/government/publications/infection-prevention-and-control-in-adult-social-care-covid-19-supplement/covid-19-supplement-to-the-infection-prevention-and-control-resource-for-adult-social-care?utm_campaign=Adult+Social+Care+Update+31.03.22&utm_content=dhsc-mail.co.uk&utm_medium=email&utm_source=Department+of+Health+and+Social+Care&wp-linkindex=9
 ²⁹ Hospice UK (2020). Care after death: guidance for staff responsible for care after death (third edition). Available at: https://www.hospiceuk.org/what-we-offer/publications?cat=72e54312-4ccd-608d-ad24-ff0000fd3330 (Accessed on 28.10.21).
- ³⁰ National Palliative and End of Life Care Partnership (2021). Ambitions for palliative and end of life care: a national framework for local action 2021-2026. Available at: Ambitions-for-Palliative-and-End-of-Life-Care2ndedition.pdf (Accessed 11.11.21).
- ³¹ Ministry of Justice (2020). Guide to coroner services for bereaved people. Available at: https://assets.publishing.service.gov.uk/government/uploads/system/uploads/attachment_data/file/859076/guide-to-coroner-services-bereaved-people-jan-2020.pdf (Accessed 28.10.21).
- ³² Lawrie, I. & Murphy, F. (2020) COVID-19 and palliative, end of life and bereavement care in secondary care: role of the speciality and guidance to aid care. Available at: https://apmonline.org/wp-

20 5th Edition: Care After Death: Registered Nurse Verification of Expected Adult Death Guidance. Final June 2022

content/uploads/2020/03/COVID-19-and-Palliative-End-of-Life-and-Bereavement-Care-22-March-2020.pdf . (Accessed on 28.10.21).

https://assets.publishing.service.gov.uk/government/uploads/system/uploads/attachment_data/file/877658/Quick guide to donning doffing standard PPE health and social care poster .pdf (Accessed 28.10.21).

Contributors to the 5th Edition

Dr Jo Wilson Macmillan Consultant Nurse Palliative Care, Royal Free

London NHS Foundation Trust

Macmillan Consultant Nurse Palliative Care, London Dr Di Laverty

Ambulance Service

Theresa Mann Consultant Nurse Palliative Care, Barts Health NHS Trust

Anita Hayes Head of Learning and Workforce, Hospice UK

Julia Russell Senior Clinical and Quality Improvement Lead, Hospice UK

Carolyn Doyle Professional Lead, Community and End of Life Care, Royal

College of Nursing

Prof Kate Flemming University of York

Professional Lead, Infection Prevention and Control, Royal Rose Gallagher

College of Nursing

Dr Dale Gardiner National Clinical Lead of Organ Donation, NHS Blood and

Transplant

Dr Dawne Garrett Professional Lead, Dementia and End of Life Care, Royal

College of Nursing

Kay Greene Director of Patient Services, Mary Ann Evans Hospice.

Member of National Hospices at Home

Dr Catherine

Millington-Saunders

End of Life Lead, Royal College of General Practitioners

Dr Victoria Tzortziou

Brown

Joint Honorary Secretary, Royal College of General

Practitioners

Prof Bee Wee National Clinical Director, Palliative and End of Life Care,

NHS England and NHS Improvement

³³ Gov.UK. (2021) Notifiable diseases and causative organisms: how to report. Updated 9 June 2021. Available at: https://www.gov.uk/guidance/notifiable-diseases-and-causative-organisms-how-to-report#list-of-notifiablediseases (Accessed on 28.10.21).

²⁸ Public Health England (2020) COVID-19: quick guide for putting on and taking off standard personal protective equipment (PPE) Available at:

Review of the 5th Edition

Published by Hospice UK	June 2022
Reviewed and updated	
Reviewed and updated	

Review date: June 2024 (or sooner as necessary)

User feedback: welcome via clinical@hospiceuk.org

Declared interests: Conflict of Interest was considered, and no interest was declared

Equality: consideration has been given to equality and diversity issues in the development of this guidance

Disclaimer

While great care has been taken to ensure the accuracy of information contained in this publication, it is necessarily of a general nature and Hospice UK cannot accept any legal responsibility for any errors or omissions that may occur.

The publisher and authors make no representation, express or implied, with regard to the accuracy of the information contained in this publication. The views expressed in this publication may not necessarily be those of Hospice UK.

Specific advice should be sought from professional advisers for specific situations.

No part of this publication may be reproduced, stored in a retrieval system or transmitted, in any form or by any means, electronic, mechanical, photocopying, recording or otherwise without the prior permission of Hospice UK.

UPDATE© 2022 Hospice UK and National Nurse Consultant Group (Palliative Care)

Published by Hospice UK in April 2022.

Hospice UK is the national charity for hospice and palliative care. Registered charity in England and Wales No. 1014851 and in Scotland No. SC041112.